# Peregrine Capital Global Equity Fund

## MINIMUM DISCLOSURE DOCUMENT 31 January 2025

## Fund objective

The goal of the Peregrine Capital Global Equity Fund (the "Fund") is to achieve medium to long term capital growth by predominantly investing in global equity markets.

#### What does the fund invest in?

The Fund invests primarily in global equity and equity-related securities, global debt and debt-related securities. The underlying fund only invests in assets which are permitted by the UCITS Regulations.

#### Important fund characteristics and risks

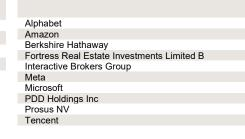
The investment managers seek to identify undervalued securities that offer strong upside potential over the medium to longer term. They conduct rigorous research to understand the companies and securities that they invest in, to determine their intrinsic value, which allows them to identify opportunities with the best expected returns. The investment managers aim to reduce the risk of permanent capital loss through careful selection of investable securities, and by applying permitted hedging practices.

## Who should consider investing in the fund?

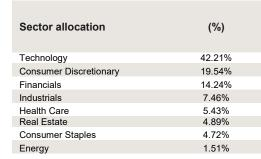
The Fund is suitable for you if:

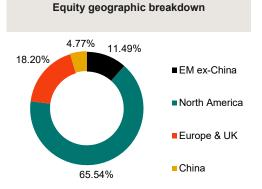
- You intend investing over the medium to long term and have a high-risk appetite
- You seek exposure to diversified international equities that will provide long-term capital growth
- You are comfortable with global stock market and currency fluctuation and risk of capital loss
- You would like to use the Fund as a global equity 'building block' in a diversified multi-asset class portfolio

Asset allocation	Current month
Net equity	60.30%
Net fixed income	0.87%
Net real estate	3.11%
Cash and cash equivalents and other	35.72%
Total	100.00%



Top holdings (in alphabetical order)





Net Returns	Global Equity Fund	MSCI ACWI		
Annualised				
Since inception	8.78%	11.23%		
Latest 3 year	10.73%	9.05%		
Latest 1 year	24.60%	21.76%		
Year to date	5.79%	3.81%		
Highest annual return	34.44%	33.38%		
Lowest annual return	-16.73%	-20.31%		

Source: Prescient Fund Services; Date 31 January 2025

Prescient



### **RISK PROFILE**



# **KEY FACTS**

Investment Manager of the Fund: Peregrine Capital International IC Limited **Fund Managers Jacques Conradie David Fraser Justin Cousins** Simon Steyn **Fund inception** 1 December 2020 **Fund status** Open **Fund size** \$111.1m **Base Currency** USE **Fund Classification** UCITS Price per share (cents) 14 331.40 Number of units 16 166.52 **Fund class Class** A **Fund dealing** Dailv **Minimum Lump Sum Investment** Amount \$ 2 500 **Minimum Additional Investment** \$ 2 500 ISIN IE00BN135R09 **Benchmark** Not applicable

## CONTACT US Email info@peregrine.co.za ops@peregrinecapital.gg Website www.peregrine.co.za Call +27 11 722 7464

**Issue Date** 11 February 2025



## **NET RETURNS**

	Jan	Feb	Mar	Apr	Мау	Jun	Jul	Aug	Sep	Oct	Nov	Dec	Total	MSCI ACWI
2020											-0.44%	5.25%	4.78%	7.10%
2021	1.15%	0.58%	0.46%	6.07%	-1.65%	1.18%	-1.53%	1.06%	-4.83%	1.81%	-5.65%	4.59%	2.64%	19.01%
2022	-2.08%	-4.67%	5.03%	-2.34%	0.60%	-9.16%	4.76%	-1.99%	-7.74%	2.70%	8.63%	-1.95%	-9.34%	-18.00%
2023	5.73%	-2.51%	3.52%	1.33%	-5.91%	6.06%	5.53%	-3.72%	-4.37%	-2.59%	11.35%	3.76%	17.99%	22.77%
2024	-0.25%	2.89%	0.43%	0.09%	3.64%	1.87%	-1.14%	2.02%	8.74%	-3.30%	2.00%	-0.29%	17.49%	18.01%
2025	5.79%												5.79%	3.81%

## FUND COMMENTARY

## Quarterly Performance

The Portfolio delivered a net return of -1.66% for the fourth quarter of 2024. This compares to the MSCI All Country World Index that lost 0.88% in USD.

#### Attribution

The financial services, technology, retail and payments sectors contributed positively toward fund performance in the period while exposure to ecommerce and healthcare companies detracted from fund performance.

#### Macro

Equity market performance was bifurcated between the USA and the rest of the world. Equity markets in the USA rallied strongly in the final quarter as a second Trump presidency was confirmed in November. Markets are betting on a swathe of deregulation, government expenditure cuts and higher economic growth rates aided by AI related productivity gains in the year ahead. Conversely, European markets stagnated, and Chinese equities gave back some of the gains that we saw in the third quarter on the hopes of significant government stimulus.

#### **Portfolio Construction**

At the end of the quarter, exposure remains highly concentrated with the top 30 positions comprising 90% of the fund value. Technology remains a significant overweight position at 36% of the fund, given higher expected growth from AI related investments and attractive starting valuations of these companies. The fund also has meaningful exposure to retail and ecommerce related companies with superior growth and compelling entry multiples. The balance of the fund is comprised of selective investments in healthcare, payments, luxury goods and smaller positions in industrial companies.

#### Outlook

A second Trump presidency in the USA is likely to introduce significant volatility for financial markets world over. Listed equity prices in the USA remain high relative to history on the hope of accelerating AI and reform driven growth, while prices in other parts of the world are cheaper on account of sluggish growth expectations. 2025 promises to be a year where active management and careful stock selection are rewarded. Our team remains excited about the opportunities and challenges ahead, and endeavour to continue compounding investor capital at the best possible rate employing the same tried and tested methods we have used for 26 years.

## Investment strategy and mandate

The Fund is managed by Peregrine Capital International. Peregrine Capital International employs a bottom-up stock selection process based on rigorous and disciplined fundamental research, drawing on experience of covering the sectors and companies over many years. Peregrine Capital International focuses its time on building detailed knowledge of specific companies, rather than predicting the economic trends or taking a view on overall markets. The Fund mandate is founded on the UCITS principles for a general equity fund, and position sizes are limited per these regulatory restrictions. The fund adhered to the investment policy objectives.

## **Risk warning**

The investments of the Peregrine Capital Global Equity Fund (the "Fund") are subject to market fluctuations and the risks inherent in all investments and there can be no assurance that an investment will retain its value or that appreciation will occur. The risks associated with investing in the Fund include, but are not limited to the following: currency risks, general market risks (such as general movements in interest rates; external factors [war, natural disasters and the like]); changes to the law and regulatory frameworks; governmental policy changes; global, regional or national economic developments and risks related to a specific security (such as the possibility of a company's credit rating being downgraded). Foreign securities are included in the Fund and there may be potential constraints on liquidity and the repatriation of currency, macroeconomic risks, political risks, foreign exchange risks, tax risks, settlement risks and potential limitations on the availability of market information. Changes in the relative values of individual currencies may adversely affect the value of investments and any related income

#### **General information**

This document is the minimum disclosure document ("MDD") required by Board Notice 92 of 2014 published by the Financial Sector Conduct Authority under the Collective Investment Schemes Control Act, No. 45 of 2002. Collective Investment Schemes in Securities ("CIS") should be considered as medium to long-term investments. The price of shares and the income from shares can go down as well as up and investors may not realize the value of their initial investment. Accordingly, an investment in the Fund should be viewed as a medium to long-term investment. Past performance may not be a reliable guide to future performance. CIS are traded at the ruling price and can engage in scrip lending and borrowing. A schedule of fees, charges and maximum commissions is available on request from the Manager. Neither the Manager, Prescient, Peregrine Capital International nor Peregrine Capital provides any guarantee either with respect to the capital or the investment performance of the Fund. Prescient has the right to close the Fund to investments from new investors, and/or to close the Fund to new investments, and/or to accept new investments only from certain persons or groups of persons, and/or to limit or suspend the creation and issue of new shares, in each case on such terms as it may determine, in order to manage the Fund more efficiently in accordance with its mandate. Where any forecasts or commentary about the expected future performance of asset classes, or the market in general, are made in this document, please note that neither the Manager, Peregrine Capital International, Peregrine Capital nor Prescient guarantee that such forecasts or commentary will occur. Peregrine Capital Global Equity Fund is a sub- fund under Prescient Global Funds ICAV, a UCITS fund authorised by the Central Bank of Ireland which Scheme and is also authorised by the FSCA under Section 65 of the Collective Investment Schemes Control Act, 2002. Authorisation of the Fund by the Central Bank of Ireland is not an endorsement or guarantee nor is the Central Bank of Ireland responsible for the contents of the prospectus. Authorisation by the Central Bank of Ireland shall not constitute a warranty as to the performance of the Fund and the Central Bank of Ireland shall not be liable for the performance or default of the Prescient Global Funds ICAV.

#### Calculation of the NAV and price

The value of shares is calculated on a net asset value ("NAV") basis. The NAV is the total value of all assets in the Fund including any income accruals and less any permissible deductions (which may include audit fees, brokerage, service fees, securities transfer tax and bank charges) for a particular class.

The price of shares is calculated by dividing the NAV by the number of shares in issue for that class. The price of shares is published monthly in the MDD, which is available at **www.peregrine.co.za**.

#### Investment performance

Performance figures are provided by the Fund Manager. The performance calculated and shown is that of the Fund. Performance has been calculated using net NAV to NAV numbers with income reinvested. The investment performance for each period shown reflects the net return for investors who have been fully invested for that period. Individual investor investment performance may differ as a result of initial fees (if applicable), the actual investment date, the date of reinvestment of distributions and/or distribution dates, and dividend withholding tax. Where periods of longer than 1 year are used in calculating past performance, certain figures may be annualised. Annualised performance is the average return per year over the period. Actual annual figures and investment performance calculations are available on request from Prescient.

#### Performance fees

An annual management fee of 1.25% and a performance fee of 15% above the hurdle (MSCI ACWI) is charged to the fund. A high water mark ("HWM") is applied, which ensures that performance fees will only be charged on new performance. There is no cap on the USD amount of performance fees.

#### Fund valuation time 17:00 (New York Time)

Transaction cut-off times

10:00 GMT

#### Contact details

#### Management Company

Prescient Fund Services (Ireland) Limited ("Prescient"), Registration number: 462620 | Physical and postal address: 49 Upper Mount Street, Dublin 2, D02 XH11 | Telephone number: +353 1 676 6959 | E-mail address: TA@prescient.ie | Website: www.prescient.i.e.

#### Custodian

Northern Trust Fiduciary Services (Ireland) Limited | Physical address: Georges Court, 54 - 62 Townsend Street, Dublin 2, Dublin D02 R156 | Telephone number: +353 1 542 2000 | Website: northerntrust.com

The Management Company and Custodian are authorised in Ireland and are registered by the Central Bank of Ireland.

# Representative Office of the Management Company

Prescient Management Company (RF) (Pty) Ltd ("the Manager"), Registration number: 2002/022560/07 | Physical address: Prescient House, Westlake Business Park, Otto Close, 7945 | Telephone number: +27 21 700 3600 | E-mail address: pmancoadmin@prescient.co.za | Website: www.prescient.co.za. Prescient is a member of the Association for Savings and Investments SA ("ASISA").

### **Investment Manager**

Peregrine Capital International IC Limited ("Peregrine Capital International") an entity which is regulated by the Guernsey Financial Services Commission (GFSC Ref. No. 2681962) | Physical address: Third Floor, La Plaiderie Chambers, La Plaiderie, St. Peter Port, Guernsey GY1 1WG | Email: ops@peregrinecapital.gg

#### Sub-Investment Manager

Peregrine Capital Proprietary Limited ("Peregrine Capital and/or fund manager"), Registration number: 1998/004238/07 is an authorised Financial Services Provider (FSP 607) under the Financial Advisory and Intermediary Services Act, No. 37 of 2002 ("FAIS"). Peregrine Capital has been appointed by Peregrine Capital International to act in the capacity of sub-investment manager of the Fund. Please be advised that there may be representatives acting under supervision. Physical address: 10th Floor, 39 Wierda Rd West, Wierda Valley, Sandton, 2196 | Telephone number: +27 11 722 7482 | Website: www.peregrine.co.za

#### Additional information

For any additional information such as the price of shares please email **ops@peregrinecapital.co.za**. Application forms are available at **www.peregrine.co.za**. Copies of the Prospectus and the Key Investor Information Documents are available from Investment Manager at ops@peregrinecapital.gg or at www.peregrinecapital.co.za.

## Limitation of liability

This MDD has been compiled for information purposes only and does not take into account the needs or circumstances of any person or constitute advice of any kind. It is not an offer to sell participatory interests or an invitation to invest. The information and opinions in this MDD have been recorded by Prescient, the Manager, Peregrine Capital International and Peregrine Capital in good faith from sources believed to be reliable, but no representation or warranty, express or implied, is made as to their accuracy, completeness or correctness. The Manager, Prescient and Peregrine Capital accordingly accept no liability whatsoever for any direct, indirect or consequential loss arising from the use of this MDD or its contents.

#### Glossary

**Highest & Lowest Return**: The highest and lowest returns for any 1 year over the period since inception have been shown.

